

# E series

# E8 1.2 GHZ COMPACT OPTICAL NODE

Teleste E8 is the latest addition in our extensive range of DOCSIS<sup>®</sup> 3.1 capable optical nodes. The E8 is compact but true excellence lies beneath the cover. Inside and out, it's innovative and simple design offers outstanding performance and practical functionalities. Simplicity, reliability and versatility. That's what the E series is all about.

The E8 is a compact node with one active output, designed for deep fibre networks. The 1x1 node is based on fixed platform but responds to diverse requirements. Also intelligent manual alignments, remote ingress switching and integrated electrical controls in both up- and downstream are available. The amplifier stages of E8 are based on a high-performance GaN solution that makes the usable gain range especially wide and a high output level possible. The E8 supports the DOCSIS 3.1 frequencies and fully stands up to future bandwidth needs.



# E8 1.2 GHZ COMPACT OPTICAL NODE

The E8 is a compact optical node with one active output which can be split easily in the field within a matter of minutes. Based on the latest GaN amplifier technology, the E8 offers high output level (Umax 113.5 dBµV, 112 channels) and wide gain range, both helpful when networks take the next step and become DOCSIS 3.1 compliant.

#### 1.New design and operational functionality


There is much more than neat appearence behind the simplified white finish. A new aluminium shielding cover has been used for better shielding characteristics between functional units and for advanced heat dissipation.

Also a useful feature is the re-designed lid of the node that may be opened from either the left or right hand side or removed altogether. This flexibility improves accessibility and permits greater freedom to install the node in confined spaces.

2. Removing barriers with RIS and monitoring Optional E61 RIS (Remote Ingress Switching) module offers remote ingress switch control over downstream. RIS offers a cost effective way to tackle return path ingress. It also enables the use of Argus Smart RIS toolset if Argus NMS is used to manage the network. Smart RIS is the most advanced unidirectional remote ingress switching management system available on markets.

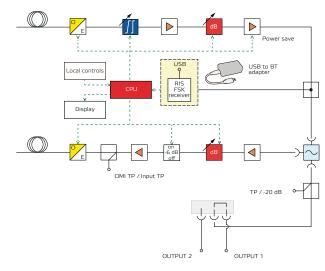
The node can alternatively host an optional monitoring module (E62). In addition of ingress switch remote control, the E62 offers status monitoring, giving full control at all times for optimised operation.

Both modules provide local access to E8 via USB port that also enables local management via wireless BT and Teleste Commander application for Android smartphones and tablets.



#### E8 features

- 1218 MHz downstream
- 204 MHz upstream
- Optical AGC (OLC)
- Electrical adjustments with local user interface
- GaN performance
- Optional PC, tablet or smartphone control via wireless BT or USB
- Optional RIS receiver for remote ingress switch control
- Power saving mode
- Excellent ESD and surge protection
- Selectable burst mode (RFoG)
- Optional & internal WDM filter
- Optional monitoring module and RIS receiver (E62)



E8 block diagram

# 3. Smart features


The E8 supports intelligent manual alignments. Instead of aligning separate amplifier stages, the technology offers a universal control that automatically aligns gains and levels of amplifier stages in an optimal manner. Besides optimal performance it ensures correct alignment and cuts down on operational costs over time.

#### 4. Local user interface

E8 has also a local user interface consisting of a four digit 7-segment display and three push buttons. This local UI can be used for configuration in cases where use of a PC, tablet or smartphone equipped with CATVisor Commander is not desired.

#### 5. Power save technology

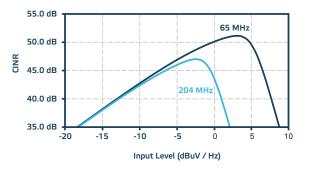
The combination of high output level, 1.2 GHz DS frequency, and smart features can be potentially power-consuming. In the E8, power save technology help operators to reduce power consumption in response for example to channel load changes. In low power mode, this technology can save up to 3 W. On a bigger scale this means lower operating cost for the network and a smaller CO<sub>2</sub> footprint.



### E8 / 1.2 GHZ COMPACT OPTICAL NODE

DOWNSTREAM SIGNAL PATH		UPSTREAM SIGNAL PATH	
Light wavelength	12701610 nm	Output power	+3 dBm, (+1 dBm FP)
Optical input power range	-7+1 dBm	Frequency range	565 / 85 / 204 MHz
Frequency range	851218 MHz	Return loss	18 dB
Return loss	20 dB	Ingress switching	0 / -6 / < -45 dB
Gain limited output level	118 dBµV	Input level	61 dBµV
OLC gain control	020 dB	Level control	-200 dB
Interstage gain control	020 dB	OMI test point	-5 dB
Slope selection	015 dB	Light source	CWDM 12701610 nm
Flatness	± 0.5 dB		18 wavelengths
Group delay	2 ns		FP 1310 nm
Test point	-20 dB	Burst mode	Laser ON delay 1µs
Noise current density	4.5 pA / VHz	CINR	See curves
CTB 41 channels	116.5 dBµV		
CSO 41 channels	116.5 dBµV		
Umax (112 QAM channels, @ 1.0 GHz)	113.5 dBµV		
Umax (138 QAM channels, @ 1.2 GHz)	110.5 dBµV		
GENERAL			
Supply voltage	205255 V AC	Weight	1.5 kg
Power consumption	18 W (15 W in the power save mode)	Operating temperature	-40+55 °C
Max current feedtrough	7 A / port	Class of enclosure	IP54
Hum modulation	70 dB	EMC compatibility	EN 60728-2
Optical connectors	SC/APC	Safety	EN60728-11
Input / Output connectors	IEC / F-female	ESD	4 kV
Test point connector	F-female	Surge	6 kV (EN 60728-3)
Dimensions (h x w x d)	(185 (215) x 160 (190) x 75) mm		

Curve is defined with CWDM transmitter (nominal performance in room temperature) Load 5 x 64QAM and 23 x 64QAM, Symbol rate 6.9 MSym/s, input level -2 dBm





# **TELESTE CORPORATION**

www.teleste.com

#### P4P\_E8\_0523

Copyright © 2023 Teleste Corporation. All rights reserved. Teleste and the Teleste logo are registered trademarks of Teleste Corporation. Other product and service marks are property of their respective owners. Teleste reserves the right to make changes to any features and specifications of the products without prior notice. Although the information in this document has been reproduced in good faith, the contents of this document are provided "as is". Teleste makes no warranties of any kind in relation to the accuracy, reliability or contents of this document, except as required by applicable law.